




FortiGate FortiWiFi 80F Series

FG-80F, FG-80F-POE, FG-80F-Bypass, FG-81F, FG-81F-POE, FG-80F-DSL, FWF-81F-2R-POE, FWF-81F-2R-3G4G-POE, FWF-80F/81F-2R, and FWF-80F/81F-2R-3G4G-DSL



Highlights

Gartner Magic Quadrant Leader for both Network Firewalls and SD-WAN.

Security-Driven Networking with FortiOS delivers converged networking and security.

Unparalleled Performance with Fortinet's patented SoC processors.

Enterprise Security with consolidated AI / ML-powered FortiGuard

Simplified Operations

Services.

with centralized management for networking and security, automation, deep analytics, and self-healing.

Converged Next-Generation Firewall (NGFW) and SD-WAN

The FortiGate Next-Generation Firewall 80F series is ideal for building security-driven networks at distributed enterprise sites and transforming WAN architecture at any scale.

With a rich set of AI/ML-based FortiGuard security services and our integrated Security Fabric platform, the FortiGate FortiWiFi 80F series delivers coordinated, automated, end-to-end threat protection across all use cases.

FortiGate has the industry's first integrated SD-WAN and zero-trust network access (ZTNA) enforcement within an NGFW solution and is powered by one OS. FortiGate FortiWiFi 80F automatically controls, verifies, and facilitates user access to applications, delivering consistency with a seamless and optimized user experience.

IPS	NGFW	Threat Protection	Interfaces
1.4 Gbps	1 Gbps	900 Mbps	Multiple GE RJ45 Variants with PoE, DSL, 3G4G, WiFi and/or storage

Data Sheet





Available in



Appliance



Virtual



Hosted



Cloud



Container

FortiOS Everywhere

FortiOS, Fortinet's Advanced Operating System

FortiOS enables the convergence of high performing networking and security across the Fortinet Security Fabric. Because it can be deployed anywhere, it delivers consistent and context-aware security posture across network, endpoint, and multi-cloud environments.

FortiOS powers all FortiGate deployments whether a physical or virtual device, as a container, or as a cloud service. This universal deployment model enables the consolidation of many technologies and use cases into organically built best-of-breed capabilities, unified operating system, and ultra-scalability. The solution allows organizations to protect all edges, simplify operations, and run their business without compromising performance or protection.

FortiOS dramatically expands the Fortinet Security Fabric's ability to deliver advanced Al/MLpowered services, inline advanced sandbox detection, integrated ZTNA enforcement, and more. It provides protection across hybrid deployment models for hardware, software, and Software-as-a-Service with SASE.

FortiOS expands visibility and control, ensures the consistent deployment and enforcement of a simplified, single policy and management framework. Its security policies enable centralized management across large-scale networks with the following key attributes:

- · Interactive drill-down and topology viewers that display real-time status
- · On-click remediation that provides accurate and quick protection against threats and abuses
- · Unique threat score system correlates weighted threats with users to prioritize investigations



Durboard Durboard Durboard Distance Dist	1	3216 E	Althout	49	3216	Rok Extremation Extern Medium Extern High
	+0	reade Now * / Edit B Delete	Search	Q		Signature Group
DNG Filter Antifection Control		Name 0	Category II	Technology 0	Popularity II	Risk 9
Introdes Prevention	민사	plication Signature (1719)				
		🗱 Skon	Vdesiludio	Client-Server	****0	
		Dunct.Mail	Enal	Browser-Based	*****	
		2 2Nintercom	In set	Cliest-Server	*****	
		2 2Wre Galeway	to let	Client-Server	*****	
	•	ie 3ch	Social Media	Orowser-Based	****0	
	1.1	# 20,Pert	E Social Media	Browser-Bused	*****	
		2 StecRester	la ser	Client-Server	*****	
User & Authentication WELS Select Controller		2 300M.Access.Point	B 167	Network Protocol	*****	
WFLESwitch Controller		8 300Millaseline	B 167	Client-Server	*****	CODD
G Sestem 2		2 3COMDevice	■ 147	Network-Protocol	*****	
M Lacé Paport		2 300M.OfficeConnect	the left	Network Protocol	*****	
		3COMBouter	■ 1e7	Network Protocol	*****	 0000
		2 300M.Superstack	1 07	Client-Server	*****	CODD
		2 3Con.Switch	la st	Network-Protocol	*****	
		8 3PC	Network.Service	Network Protocol	*****	
		2 2xiogic/DVR	■ 107	Client-Server	*0000	
		3. Subsid Devices	■ 107	Cleat-Server	*****	a. 690
PERFICIET v72						ON EPIE

Intuitive easy to use view into the network and endpoint vulnerabilities

Visibility with FOS Application Signatures

FortiConverter Service

FortiConverter Service provides hassle-free migration to help organizations transition from a wide range of legacy firewalls to FortiGate Next-Generation Firewalls quickly and easily. The service eliminates errors and redundancy by employing best practices with advanced methodologies and automated processes. Organizations can accelerate their network protection with the latest FortiOS technology.





FortiGuard Services

FortiGuard AI-Powered Security

FortiGuard's rich suite of security services counter threats in real time using Al-powered, coordinated protection designed by FortiGuard Labs security threat researchers, engineers, and forensic specialists.

Web Security

Advanced cloud-delivered URL, DNS (Domain Name System), and Video Filtering providing complete protection for phishing and other web born attacks while meeting compliance.

Additionally, its dynamic inline CASB (Cloud Access Security Broker) service is focused on securing business SaaS data, while inline ZTNA traffic inspection and ZTNA posture check provide per-sessions access control to applications. It also integrates with the FortiClient Fabric Agent to extend protection to remote and mobile users.

Content Security

Advanced content security technologies enable the detection and prevention of known and unknown threats and file-based attack tactics in real-time. With capabilities like CPRL (Compact Pattern Recognition Language), AV, inline Sandbox, and lateral movement protection make it a complete solution to address ransomware, malware, and credential-based attacks.

Device Security

Advanced security technologies are optimized to monitor and protect IT, IIoT, and OT (Operational Technology) devices against vulnerability and device-based attack tactics. Its validated near-real-time IPS intelligence detects, and blocks known and zero-day threats, provides deep visibility and control into ICS/OT/SCADA protocols, and provides automated discovery, segmentation, and pattern identification-based policies.

Advanced Tools for SOC/NOC

Advanced NOC and SOC management tools attached to your NGFW provide simplified and faster time-to-activation.

SOC-as-a-Service

Includes tier-one hunting and automation, log location, 24x7 SOC analyst experts, managed firewall and endpoint functions, and alert triage.

Fabric Rating Security Best Practices

Includes supply chain virtual patching, up-to-date risk and vulnerability data to deliver quicker business decisions, and remediation for data breach situations.





Secure Any Edge at Any Scale

Powered by Security Processing Unit (SPU)

Traditional firewalls cannot protect against today's content- and connection-based threats because they rely on off-the-shelf hardware and general-purpose CPUs, causing a dangerous performance gap. Fortinet's custom SPU processors deliver the power you need—up to 520Gbps—to detect emerging threats and block malicious content while ensuring your network security solution does not become a performance bottleneck.

ASIC Advantage



Secure SD-WAN ASIC SOC4

- Combines a RISC-based CPU with Fortinet's proprietary Security Processing Unit (SPU) content and network processors for unmatched performance
- Delivers industry's fastest application identification and steering for efficient business operations
- Accelerates IPsec VPN performance for best user experience on direct internet access
- · Enables best of breed NGFW Security and Deep SSL Inspection with high performance
- Extends security to access layer to enable SD-Branch transformation with accelerated and integrated switch and access point connectivity



FortiCare Services

Fortinet is dedicated to helping our customers succeed, and every year FortiCare Services help thousands of organizations get the most from our Fortinet Security Fabric solution. Our lifecycle portfolio offers Design, Deploy, Operate, Optimize, and Evolve services. Operate services offer device-level FortiCare Elite service with enhanced SLAs to meet our customer's operational and availability needs. In addition, our customized account-level services provide rapid incident resolution and offer proactive care to maximize the security and performance of Fortinet deployments.



Use Cases

Next Generation Firewall (NGFW)

- FortiGuard Labs' suite of AI-powered Security Services—natively integrated with your NGFW—secures web, content, and devices and protects networks from ransomware and sophisticated cyberattacks
- Real-time SSL inspection (including TLS 1.3) provides full visibility into users, devices, and applications across the attack surface
- Fortinet's patented SPU (Security Processing Unit) technology provides industry-leading high-performance protection

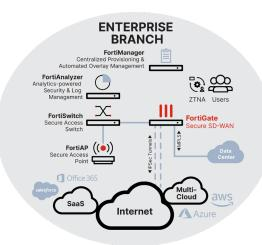
Secure SD-WAN

- FortiGate WAN Edge powered by one OS and unified security and management framework and systems transforms and secures WANs
- Delivers superior quality of experience and effective security posture for work-from-any where models, SD-Branch, and cloud-first WAN use cases
- Achieve operational efficiencies at any scale through automation, deep analytics, and self-healing



Universal ZTNA

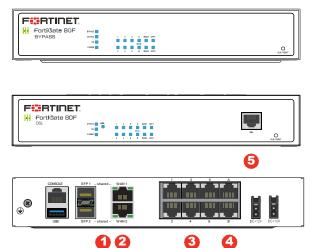
- Control access to applications no matter where the user is and no matter where the application is hosted for universal application of access policies
- Provide extensive authentications, checks, and enforce policy prior to granting application access every time
- · Agent-based access with FortiClient or agentless access via proxy portal for guest or BYOD



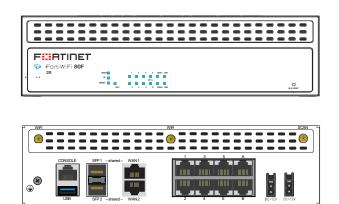


Hardware

FortiGate 80F/80F-Bypass/81F FortiGate 80F-DSL



FortiGate 80F/81F-POE FortiWiFi 80F/81F-2R FortiWiFi 81F-2R-POE



ദ

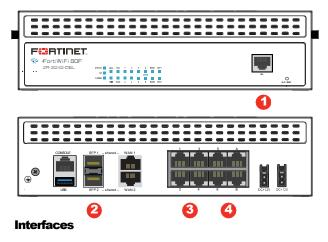
4

Interfaces

- 1. 2 x GE RJ45/SFP Shared Media Ports
- 2. 2 x WAN GE RJ45 Ports, FG-80F-Bypass model only: 1x Bypass GE RJ45 Port Pair (WAN1 and Port1, default configuration)
- 3. 6 x GE RJ45* Ports
- 4. 2 x GE RJ45* FortiLink Ports
- 5. 1 x DSL RJ11 Port (for 80F-DSL only)

* POE/+ ports for POE Variants

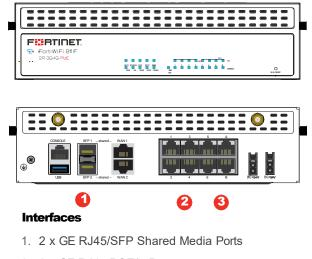
FortiWiFi 80F/81F-2R-3G4G-DSL



- 1. 1 x DSL Port (RJ11)
- 2. 2 x GE RJ45/SFP Shared Media Ports
- 3. 6 x GE RJ45 Ports
- 4. 2 x GE RJ45 FortiLink Ports

FortiWiFi 81F-2R-3G4G-POE

62



- 2. 6 x GE RJ45 POE/+ Ports
- 3. 2 x GE RJ45 POE/+ FortiLink Ports



Hardware Features

Superior Wireless Coverage

A built-in dual-band, dual-stream access point is integrated on the FortiWiFi 80F series which provides the industry's latest high-speed WiFi-6 (802.11ax) wireless access.

Trusted Platform Module (TPM)

The FortiGate 80F Series features a dedicated module that hardens physical networking appliances by generating, storing, and authenticating cryptographic keys. Hardware-based security mechanisms protect against malicious software and phishing attacks.

Bypass WAN/LAN Mode

The FortiGate 80F Series offers a pair of bypass ports that help organizations avoid network communication interruption due to device faults and improve network reliability.

Access Layer Security

FortiLink protocol enables you to converge security and the network access by integrating the FortiSwitch into the FortiGate as a logical extension of the NGFW. These FortiLink enabled ports can be reconfigured as regular ports as needed.



	FG-80F	FG-81F	FG-80F-BYPASS	FG-80F-POE	FG-81F-POE	
Interfaces and Modules						
GE RJ45/SFP Shared Media Pairs	2	2	2	2	2	
GE RJ45 Internal Ports	6	6	6	_	_	
GE RJ45 FortiLink Ports (Default)	2	2	2	_	_	
GE RJ45 PoE/+ Ports	_	—	—	6	6	
GE RJ45 PoE/+ FortiLink Ports (Default)	_	—	—	2	2	
Bypass GE RJ45 Port Pair (WAN1 & Port1, default configuration)	—	_	Yes	_	_	
Wireless Interface	_	_	_	_	_	
USB Ports 3.0	1	1	1	1	1	
Console (RJ45)	1	1	1	1	1	
Internal Storage		1x 128 GB SSD			1x 128 GB SSD	
Trusted Platform Module (TPM)	Yes	Yes	Yes	Yes	Yes	
Bluetooth Low Energy (BLE)	Yes	Yes	Yes	Yes	Yes	
System Performance — Enterprise Traffic Mix						
IPS Throughput ²			1.4 Gbps			
NGFW Throughput ^{2,4}			1 Gbps			
Threat Protection Throughput ^{2,5}			900 Mbps			
System Performance and Capacity						
IPv4 Firewall Throughput (1518 / 512 / 64 byte, UDP)	10 / 10 / 7 Gbps					
Firewall Latency (64 byte, UDP)			3.23 µs			
Firewall Throughput (Packet per Second)			10.5 Mpps			
Concurrent Sessions (TCP)			1.5 Million			
New Sessions/Second (TCP)			45 000			
Firewall Policies			5000			
IPsec VPN Throughput (512 byte) ¹			6.5 Gbps			
Gateway-to-Gateway IPsec VPN Tunnels			200			
Client-to-Gateway IPsec VPN Tunnels			2500			
SSL-VPN Throughput			950 Mbps			
Concurrent SSL-VPN Users (Recommended Maximum, Tunnel Mode)			200			
SSL Inspection Throughput (IPS, avg HTTPS) ³			715 Mbps			
SSL Inspection CPS (IPS, avg. HTTPS) ³			700			
SSL Inspection Concurrent Session (IPS, avg HTTPS) ³			100 000			
Application Control Throughput (HTTP 64K) ²			1.8 Gbps			
CAPWAP Throughput (HTTP 64K)			9 Gbps			
Virtual Domains (Default / Maximum)			10 / 10			
Maximum Number of FortiSwitches Supported			24			
Maximum Number of FortiAPs (Total /Tunnel)			96 / 48			
Maximum Number of FortiTokens			500			
High Availability Configurations		Activ	e-Active, Active-Passive, Cluste	ring		

Note: All performance values are "up to" and vary depending on system configuration. ¹ IPsec VPN performance test uses AES256-SHA256.

² IPS (Enterprise Mix), Application Control, NGFW and Threat Protection are measured with Logging enabled.

³ SSL Inspection performance values use an average of HTTPS sessions of different cipher suites.

⁴ NGFW performance is measured with Firewall, IPS and Application Control enabled.

⁵ Threat Protection performance is measured with Firewall, IPS, Application Control and Malware Protection enabled.



	FG-80F	FG-81F	FG-80F-BYPASS	FG-80F-POE	FG-81F-POE
Dimensions and Power					
Height x Width x Length (inches)	1.6 x 8.5 x 7.0	1.6 x 8.5 x 7.0	1.6 x 8.5 x 7.0	2.4 x 8.5 x 7.0	2.4 x 8.5 x 7.0
Height x Width x Length (mm)	40 x 216 x 178	40 x 216 x 178	40 x 216 x 178	60 x 216 x 178	60 x 216 x 178
Weight	2.4 lbs (1.1 kg)	2.4 lbs (1.1 kg)	2.6 lbs (1.2 kg)	3.1 lbs (1.4 kg)	3.1 lbs (1.4 kg)
Form Factor (supports EIA/non-EIA standards)		E	Desktop/ Wall Mount/ Rack Tr	ау	
Operating Environment and Certifications					
Input Rating	12V DC, 3A (dual redundancy optional)	12V DC, 3A (dual redundancy optional)	12V DC, 3A (dual redundancy optional)	+54V DC, 3A (dual redundancy optional)	+54V DC, 3A (dual redundancy optional)
Power Required (Redundancy Optional)	Po	wered by up to 2 External DC	Power Adapters (1 adapter i	ncluded), 100-240V AC, 50/6) Hz
Maximum Current	115VAC/0.4A, 230VAC/0.2A	115VAC/0.4A, 230VAC/0.2A	115VAC/0.4A, 230VAC/0.2A	115VAC/2.2A, 230VAC/1.1A	115VAC/1.2A, 230VAC/0.6A
Total Available PoE Power Budget*	_	_	_	96W	96W
Power Consumption (Average / Maximum)	12.69 W / 15.51 W	13.5 W / 16.5 W	12.6 W / 15.4 W	96 W / 118 W	98 W / 137 W
Heat Dissipation	52.55 BTU/h	56.30 BTU/h	52.55 BTU/h	402.26 BTU/h	467.5 BTU/h
Operating Temperature			32°-104°F (0°-40°C)		
Storage Temperature			-31°-158°F (-35°-70°C)		
Humidity			10%-90% non-condensing		
Noise Level	Fanless 0 dBA	Fanless 0 dBA	Fanless 0 dBA	31.56 dBA	31.56 dBA
Operating Altitude			Up to 7400 ft (2250 m)		
Compliance		FCC, IC	ES, CE, RCM, VCCI, BSMI, UI	./cUL, CB	
Certifications			USGv6/IPv6		

* Maximum loading on each PoE/+ port is 30 W (802.3at).



	FORTIWIFI 80F-2R	FORTIWIFI 81F-2R	FORTIWIFI 81F-2R-POE		
Hardware Specifications					
GE RJ45/SFP Shared Media Pairs	2	2	2		
GE RJ45 Internal Ports	6 6 —				
GE RJ45 FortiLink Ports (Default)	2	2	_		
GE RJ45 PoE/+ Ports			6		
GE RJ45 PoE/+ FortiLink Ports (Default)	_		2		
Bypass GE RJ45 Port Pair (WAN1 and Port1, default configuration)	_	_	_		
Wireless Interface	Dual WiFi Radi	o (5 GHz, 2.4 GHz) 802.11a/b/g/n/ac/ax + 1 \$	Scanning Radio		
Antenna Ports (SMA)	3	3	3		
JSB Ports 3.0	1	1	1		
Console (RJ45)	1	1	1		
nternal Storage	_	1x 128 GB SSD	1x 128 GB SSD		
Trusted Platform Module (TPM)	Yes	Yes	Yes		
Bluetooth Low Energy (BLE)	Yes	Yes	Yes		
Radio Specifications					
Nultiple User (MU) MIMO		2x2			
<i>Na</i> ximum Wi-Fi Speeds		574 Mbps @ 2.4 GHz, 1201 Mbps @ 5 GHz			
Maximum Tx Power		23 dBm @ 2.4 GHz, 22 dBm @ 5 GHz			
Antenna Gain		4.5dBi @ 2.4Ghz, 5.5dBi @ 5GHz			
ystem Performance — Enterprise Traffic Mix					
PS Throughput ²		1.4 Gbps			
NGFW Throughput ^{2,4}		1 Gbps			
Threat Protection Throughput ^{2,5}	900 Mbps				
System Performance					
irewall Throughput (1518 / 512 / 64 byte UDP packets)	10/10/7 Gbps				
Firewall Latency (64 byte UDP packets)	3.23 µs				
Firewall Throughput (Packets Per Second)		10.5 Mpps			
Concurrent Sessions (TCP)		1.5 Million			
New Sessions/Second (TCP)		45 000			
Firewall Policies		5000			
Psec VPN Throughput (512 byte) 1		6.5 Gbps			
Gateway-to-Gateway IPsec VPN Tunnels		200			
Client-to-Gateway IPsec VPN Tunnels		2500			
SSL-VPN Throughput		950 Mbps			
Concurrent SSL-VPN Users Recommended Maximum, Tunnel Mode)		200			
SSL Inspection Throughput (IPS, avg. HTTPS) ³		715 Mbps			
SSL Inspection CPS (IPS, avg. HTTPS) 3	700				
SSL Inspection Concurrent Session (IPS, avg. HTTPS) ³	100 000				
Application Control Throughput (HTTP 64K) ²	1.8 Gbps				
CAPWAP Throughput (HTTP 64K)	9 Gbps				
Virtual Domains (Default / Maximum)	10 / 10				
Maximum Number of FortiSwitches Supported	24				
Maximum Number of FortiAPs (Total / Tunnel Mode)		96 / 48			
Maximum Number of FortiTokens		500			
High Availability Configurations		Active-Active, Active-Passive, Clustering			

Note: All performance values are "up to" and vary depending on system configuration.

¹ IPsec VPN performance test uses AES256-SHA256.

 $^{\rm 2}$ IPS (Enterprise Mix), Application Control, NGFW and Threat Protection are measured with Logging enabled.

³ SSL Inspection performance values use an average of HTTPS sessions of different cipher suites. $^{\scriptscriptstyle 4}$ NGFW performance is measured with Firewall, IPS and Application Control enabled.

⁵ Threat Protection performance is measured with Firewall, IPS, Application Control and Malware Protection enabled.



	FORTIWIFI 80F-2R	FORTIWIFI 81F-2R	FORTIWIFI 81F-2R-POE		
Dimensions					
Height x Width x Length (inches)	2.4 x 8.5 x 7.0	2.4 x 8.5 x 7.0	2.4 x 8.5 x 7.0		
Height x Width x Length (mm)	60 x 216 x 178	60 x 216 x 178	60 x 216 x 178		
Weight	3.3 lbs (1.5 kg)	3.3 lbs (1.5 kg)	3.3 lbs (1.5 kg)		
Form Factor		Desktop/ Wall Mount/ Rack Tray			
Operating Environment and Certification	ons				
Input Rating	12V DC, 5A (dual redundancy optional)	12V DC, 5A (dual redundancy optional)	+54V DC, 5A (dual redundancy optional)		
Power Required (Redundancy Optional)	Powered by up to 2 External DC Power Adapters (1 adapter included), 100-240V AC, 50/60 Hz				
Maximum Current	115VAC/0.42A, 230VAC/0.21A	115VAC/0.42A, 230VAC/0.28A	115VAC/0.9A, 230VAC/0.6A		
Total Available PoE Power Budget*	—	—	96W		
Power Consumption (Average / Maximum)	22.9 W / 27.9 W	24.79 W / 30.29 W	107.4 W / 131.3 W		
Heat Dissipation	95.26 BTU/h	103.29 BTU/h	441.4 BTU/h		
Operating Temperature		32°-104°F (0°-40°C)			
Storage Temperature		-31°-158°F (-35°-70°C)			
Humidity		10%-90% non-condensing			
Noise Level	24.14 dBA	24.14 dBA	31.56 dBA		
Operating Altitude		Up to 7400 ft (2250 m)			
Compliance		FCC, ICES, CE, RCM, VCCI, BSMI, UL/cUL, CB			
Certifications		USGv6/IPv6			

* Maximum loading on each PoE/+ port is 30 W (802.3at).



	FG-80F-DSL	FWF-80F-2R-3G4G-DSL	FWF-81F-2R-3G4G-DSL	FWF-81F-2R-3G4G-POE		
Interfaces and Modules						
GE RJ45/SFP Shared Media Pairs	2	2	2	2		
GE RJ45 Internal Ports	6	6	6	_		
GE RJ45 FortiLink Ports (Default)	2	2	2	-		
GE RJ45 POE/+ Ports	-	-	-	6		
GE RJ45 POE/+ FortiLink Ports (Default)	_	_	_	2		
DSL RJ11 Port	1	1	1	-		
Cellular Modem	_	3G4G / LTE	3G4G / LTE	3G4G / LTE		
Wireless Interface	_	Single Radio (2.4GHz/5GHz), 802.11a/b/g/n/ac-W2 Dual WiFi Radio (5 GHz, 2.4 GHz) 802.11a/b/g/n/ac/ax + 1 Scanning Radio	Dual WiFi Radio (5 GHz, 2.4 GHz) 802.11a/b/g/n/ac/ax + 1 Scanning Radio	Dual WiFi Radio (5 GHz, 2 GHz) 802.11a/b/g/n/ac/ax + 1 Scanning Radio		
Antenna Ports (SMA)	-	6	6	6		
USB Ports	1	1	1	1		
Console Port (RJ45)	1	1	1	1		
SIM Slots (Nano SIM)	_	2	2	2		
Internal Storage	-		128 GB	128 GB		
Trusted Platform Module (TPM)	-	Yes	Yes	Yes		
Bluetooth Low Energy (BLE)	-	Yes	Yes	Yes		
System Performance — Enterprise Traffic Mix						
PS Throughput ²		1G	bps			
NGFW Throughput ^{2,4}		800	Mbps			
Threat Protection Throughput ^{2,5}		600	Mbps			
System Performance and Capacity						
Pv4 Firewall Throughput (1518 / 512 / 64 byte, UDP)		5 / 5 /	5 Gbps			
Firewall Latency (64 byte, UDP)		2.97	γ ha			
Firewall Throughput (Packet per Second)		7.5 N	/pps			
Concurrent Sessions (TCP)		700	000			
New Sessions/Second (TCP)		35	000			
Firewall Policies		5 0	000			
Psec VPN Throughput (512 byte) ¹		4.4 0	Gbps			
Gateway-to-Gateway IPsec VPN Tunnels		20	00			
Client-to-Gateway IPsec VPN Tunnels		25	50			
SSL-VPN Throughput		490	Mbps			
Concurrent SSL-VPN Users (Recommended Maximum, Tunnel Mode)		200				
SSL Inspection Throughput (IPS, avg. HTTPS) ³		310	Mbps			
SSL Inspection CPS (IPS, avg. HTTPS) ³		32	20			
SSL Inspection Concurrent Session (IPS, avg. HTTPS) ³		55 000				
Application Control Throughput (HTTP 64K) ²	990 Mbps					
CAPWAP Throughput (HTTP 64K)	3.5 Gbps					
Virtual Domains (Default / Maximum)	10 / 10					
Maximum Number of FortiSwitches Supported		8	3			
Maximum Number of FortiAPs (Total / Tunnel)		16	/ 8			
Maximum Number of FortiTokens		50	00			
High Availability Configurations		Active-Active, Active-	Passive, Clustering			

Note: All performance values are "up to" and vary depending on system configuration.

¹ IPsec VPN performance test uses AES256-SHA256.

² IPS (Enterprise Mix), Application Control, NGFW and Threat Protection are measured with Logging enabled.

³ SSL Inspection performance values use an average of HTTPS sessions of different cipher suites. ⁴ NGFW performance is measured with Firewall, IPS and Application Control enabled.

⁵ Threat Protection performance is measured with Firewall, IPS, Application Control and Malware Protection enabled.



	FG-80F-DSL	FWF-80F-2R-3G4G-DSL	FWF-81F-2R-3G4G-DSL	FWF-81F-2R-3G4G-POE	
Dimensions and Power					
Height x Width x Length (inches)	2.4 x 8.5 x 7.0	2.4 x 8.5 x 7.0	2.4 x 8.5 x 7.0	2.4 x 8.5 x 7.0	
Height x Width x Length (mm)	60 x 216 x 178	60 x 216 x 178	60 x 216 x 178	60 x 216 x 178	
Weight	3.07 lbs (1.39 kg)	3.5 lbs (1.6 kg)	3.5 lbs (1.6 kg)	3.5 lbs (1.6 kg)	
Form Factor (supports EIA/non-EIA standards)		Desktop / Walln	nount (optional)		
Input Rating	12V DC, 5A	12V DC, 5A	12V DC, 5A	54V DC, 2.78A	
Power Required (Redundancy Optional)	Powered by	up to two external DC power adapter	s (one adapter included), 100-240V	' AC, 50/60 Hz	
Current (Maximum)		115Vac/0.9A,	230Vac/0.6A		
Total Available PoE Power Budget*	-	—	—	96W	
Power Consumption (Average / Maximum)	28.0 W / 31.6 W	28.07 W / 34.31 W	29.2 W / 35.6 W	109.3 W / 133.6 W	
Heat Dissipation	108 BTU/h	117.0 BTU/h	121.5 BTU/h	455.6 BTU/h	
Operating Environment and Certifications					
Operating Temperature		32°-104°F	(0°–40°C)		
Storage Temperature		-31°–158°F	(-35°-70°C)		
Humidity	10%-90% non-condensing	20%-90% non-condensing	20%-90% non-condensing	20%-90% non-condensing	
Noise Level	24.14 dBA	24.14 dBA	24.14 dBA	31.56 dBA	
Operating Altitude		Up to 7400	ft (2250 m)		
Compliance		FCC, ICES, CE, RCM, V	CCI, BSMI, UL/cUL, CB		
Certifications		USGv	6/IPv6		
Radio Specifications					
Multiple (MU) MIMO	N/A		3x3		
Maximum Wi-Fi Speeds	N/A	130	0 Mbps @ 5 GHz, 450 Mbps @ 2.4 (GHz	
Maximum Tx Power	N/A		20 dBm		
Antenna Gain	N/A	3.5 dBi @ 5 GHz, 5 dBi @ 2.4 GHz			
3G4G Modem					
Regions Supported	N/A		All Regions		
Modem Model	N/A	Sierra W	ireless EM7565 (2 SIM Slots, Active/F	Passive)	
LTE Category	N/A		CAT-12		
LTE Bands	N/A	B1, B2, B3, B4, B5, B7, B8, B9, B1	2, B13, B18, B19, B20, B26, B28, B28 B48, B66	9, B30, B32, B41, B42, B43, B46,	
UMTS/HSPA+	N/A		B1, B2, B4, B5, B6, B8, B9, B19		
WCDMA	N/A		_		
CDMA 1xRTT/EV-DO Rev A	N/A		—		
GSM/GPRS/EDGE	N/A		_		
Module Certifications	N/A	FCC,	ICES, CE, RCM, VCCI, BSMI, UL/cUI	L, CB	
Diversity	N/A		Yes		
МІМО	N/A		Yes		
GNSS Bias	N/A		Yes		
xDSL Modem - Supported Mode					
VDSL2	Ø	\oslash	\oslash	N/A	
ADSL2	Ø	\oslash	Ø	N/A	
ADSL2+	Ø	\oslash	Ø	N/A	
G.DMT	\oslash	\oslash	\bigcirc	N/A	
T1.413	Ø	Ø	\bigcirc	N/A	
G.Lite	Ø	\oslash	\bigcirc	N/A	
xDSL Modem - Supported Type					
Annex A, B, I,J, M & L	Ø	\oslash	Ø	N/A	

* Maximum loading on each PoE/+ port is 30 W (802.3at).



SUBSCRIPTIONS

			Bundles		
			Enterprise	Unified Threat	Advanced Threat
Service Category	Service Offering	A-la-carte	Protection	Protection	Protection
Security Services	FortiGuard IPS Service	•	•	•	•
	FortiGuard Anti-Malware Protection (AMP) — Antivirus, Mobile Malware, Botnet, CDR, Virus Outbreak Protection and FortiSandbox Cloud Service	•		•	•
	FortiGuard Web Security — URL and web content, Video and Secure DNS Filtering	•	•	•	
	FortiGuard Anti-Spam		•	•	
	FortiGuard IoT Detection Service	•	•		
	FortiGuard Industrial Security Service	•	•		
	FortiCloud Al-based Inline Sandbox Service 1	•			
NOC Services	FortiGate Cloud (SMB Logging + Cloud Management)	•			
	FortiGuard Security Fabric Rating and Compliance Monitoring Service	•	•		
	FortiConverter Service	•	•		
	FortiGuard SD-WAN Underlay Bandwidth and Quality Monitoring Service	•			
SOC Services	FortiAnalyzer Cloud	•			
	FortiAnalyzer Cloud with SOCaaS	٠			
Hardware and Software Support	FortiCare Essentials	•			
	FortiCare Premium	•	•	•	•
	FortiCare Elite	٠			
Base Services	FortiGuard Application Control				
	FortiCloud ZTNA Inline CASB Service 1				
	Internet Service (SaaS) DB Updates				
	GeoIP DB Updates		included with For	iCare Subscription	
	Device/OS Detection Signatures				
	Device/OS Detection Signatures Trusted Certificate DB Updates				

¹ Available when running FortiOS 7.2



Ordering Information

Product	SKU	Description
FortiGate 80F	FG-80F	•
		8 x GE RJ45 ports, 2 x RJ45/SFP shared media WAN ports.
FortiGate 81F	FG-81F	8 x GE RJ45 ports, 2 x RJ45/SFP shared media WAN ports, 128GB onboard storage.
FortiGate 80F-Bypass	FG-80F-Bypass	8 x GE RJ45 ports, 2 x RJ45/SFP shared media WAN ports, may be configured with 1 pair of LAN bypass.
FortiGate 80F-POE	FG-80F-POE	8 x GE PoE ports, 2 x RJ45/SFP shared media WAN ports
FortiGate 81F-POE	FG-81F-POE	8 x GE RJ45 PoE ports, 2 x RJ45/SFP shared media WAN ports, 128GB SSD.
FortiGate 80F-DSL	FG-80F-DSL	8 x GE RJ45 Ports, 2 x RJ45/SFP shared media WAN ports, with embedded DSL module.
FortiWiFi 80F-2R	FWF-80F-2R-[RC]	8 x GE RJ45 ports, 2 x RJ45/SFP shared media WAN ports, dual WiFi radio.
FortiWiFi 81F-2R	FWF-81F-2R-[RC]	8 x GE RJ45 ports, 2 x RJ45/SFP shared media WAN ports, dual WiFi radio, 128GB SSD.
FortiWiFi 81F-2R-POE	FWF-81F-2R-POE-[RC]	8 x GE RJ45 RJ45 PoE ports, 2 x RJ45/SFP shared media WAN ports, dual WiFi radio, 128GB SSD.
FortiWiFi-80F-2R-3G4G-DSL	FWF-80F-2R-3G4G-DSL-[RC]	8 x GE RJ45 Ports, 2 x GE RJ45 WAN Ports, dual WiFi radio, with embedded DSL and 3G/4G/LTE modules
FortiWiFi-81F-2R-3G4G-DSL	FWF-81F-2R-3G4G-DSL-[RC]	8 x GE RJ45 Ports, 2 x GE RJ45 WAN Ports, dual WiFi radio, with embedded DSL and 3G/4G/LTE modules, 128GB SSD onboard storage.
FortiWiFi-81F-2R-3G4G-PoE	FWF-81F-2R-3G4G-PoE-[RC]	8 x GE RJ45 PoE/+ Ports, 2 x RJ45/SFP shared media WAN ports, dual WiFi radio, with embedded 3G/4G/LTE modules, 128GB SSD onboard storage.
Accessories	SKU	Description
AC Power Adaptor	SP-FG60E-PDC-5	Pack of 5 AC power adaptors for FG/FWF 60E/61E, 60F/61F, 80E/81E and 80F/81F.
AC Power Adaptor	SP-FWF80F-PDC-5	Pack of 5 AC power adaptors for FWF-80/81F-2R, power cable SP-FG60CPCOR-XX sold separately.
AC Power Adaptor	SP-FG80E-POE-PDC	AC power adaptor for FG-60E-POE, FG-80E-POE, FG-81E-POE, FG-80/81F-POE, FWF-81F-2R-POE power cable SP-FG60CPCOR-XX sold separately.
Rack Mount Tray	SP-RACKTRAY-02	Rack mount tray for all FortiGate E series and F series desktop models.
Wall Mount Kit	SP-FG60F-MOUNT-20	Pack of 20 wall mount kits for FG/FWF-40F series, FG/FWF-60F series, FG-80F, FG-81F and FG-80F-Bypass.
Transceivers	SKU	Description
1 GE SFP RJ45 Transceiver Module	FN-TRAN-GC	1 GE SFP RJ45 transceiver module for all systems with SFP and SFP/SFP+slots.
1 GE SFP SX Transceiver Module	FN-TRAN-SX	1 GE SFP SX transceiver module for all systems with SFP and SFP/SFP+ slots.
1 GE SFP LX Transceiver Module	FN-TRAN-LX	1 GE SFP LX transceiver module for all systems with SFP and SFP/SFP+ slots.
1GE SFP Transceiver, 90km Range, -40°/85°C Operation	FR-TRAN-ZX	1G SFP transceivers, -40°/85°C operation, 90km range for all systems with SFP Slots.

RC (regional code): A, B, D, E, F, I, J, N, P , S, V, and Y